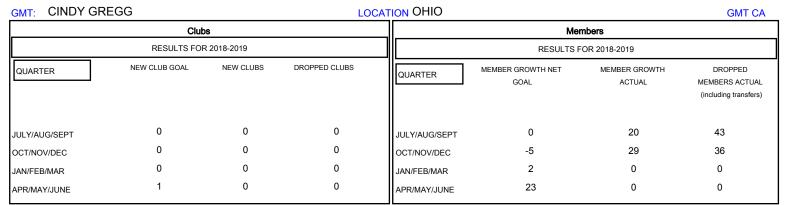
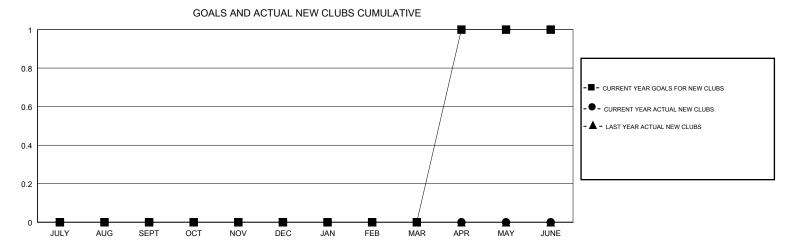


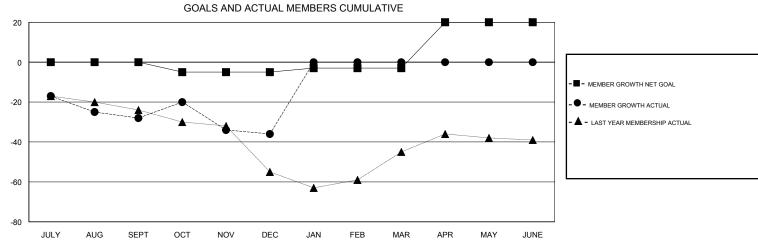
MONTHLY MEMBERSHIP PROGRESS REPORT

District 13 OH2

Results as of: 12/31/2018







DROPPED CLUBS: 0 DROPPED MEMBERS		23 CLUBS OF 54 ADDED 1 OR MORE NEW MEMBERS	GENDER DISTRIBUTION MALE 1,307 (73.34%) FEMALE 475 (26.66%) Women Percentage Fiscal Year Goal: 28%	
DECEASED	16	CLICK HERE FOR CUMULATIVE MEMBERSHIP DATA	TOTAL FAMILY UNIT MEMBERS	348
CLUB CANCELLED	0		FAMILY MEMBERS PAYING HALF	176
OTHER	63		DUES	170
TOTAL	79			